

This reliable and cost-effective elevator solution for residential buildings is durable, connected, easy to maintain, and available with clear specifications and carefully selected design options.

Key specifications



API ready

160 m



Connected

Max. floors



Max. speed Max. 3.0 m/s 1,350



Max. persons



Max. load capacity 1,350 kg



Max. group size



Walls

Brushed stainless steel



ST4 Silver ST4AFP with anti-fingerprint coating 00



ST4LH Silver long hairline



Gold

coating

ST2AFP with

anti-fingerprint

ST5 Copper ST5AFP with anti-fingerprint coating ØØ



ST6 Bronze ST6AFP with anti-fingerprint coating



Carbon black 00



Champagne Gold



Carbon black short with Anti-fingerprint coating 00



ST43 Silver



ST43LH Silver long hairline

Painted steel



PP10FT Pure White. fine textured



PP18FT Linen Brown, fine textured



PP20FT Wool Gray, fine textured 00



METP1FT



Metallic Black.

Metallic painted steel



Champagne, fine textured



fine textured 00

Wooden printed steel



WS1 Light wooden 00



WS2 Warm wooden 00



WS3 Dark wooden 00

Mirror-polished stainless steel



MP1 Silver



MP4 Copper



MP5 Carbon Black

Textured stainless steel



Scottish Quad 00

Note:



TS2 Flemish Linen

Metallic Printed steel



MS1 Metallic Champagne Printed Steel



Printed Steel





Silver Graphics



Silver Chain

Nordic Swan Ecolabel LEED/BREEAM

* Anti-stain, anti-fingerprint coating: This specialized coating helps keep colored stainless steel elevator materials looking as good as new by preventing staining and making fingerprints less visible.

Floors

Single-color pvc






















DG07 DG15 Himalayan Grey

DG16 Warm Sand

DG17 Grey Sand

PVC Floor customization











MT2 Frosty Gray



MT3 White Marble

Note:

- Nordic Swan Ecolabel
- LEED/BREEAM



Doors

Brushed stainless steel



ST4 Silver ST4AFP with anti-fingerprint coating 00



ST4LH Silver long hairline 00



ST2 Gold ST2AFP with anti-fingerprint coating



ST5 Copper ST5AFP with anti-fingerprint coating 00



ST6 Bronze ST6AFP with anti-fingerprint coating 00



ST7 Carbon black



ST8 Champagne Gold



СВ Carbon black short with Anti-fingerprint coating 00



ST43 Silver



ST43LH Silver long hairline

Painted steel



PP10FT Pure White, fine textured 00



PP18FT Linen Brown, fine textured 00



PP20FT Wool Gray, fine textured 00

Metallic painted steel



METP1FT Champagne, fine textured 00



METP7FT Metallic Black, fine textured 00

Etched stainless steel



ST36S Silver Graphics



ST37S Silver Chain



ST40S Silver Polygon



ST41S Silver Polygon



ST42S Silver Circle

Textured stainless steel



Scottish Quad 00



Note:

- Nordic Swan Ecolabel
- LEED/BREEAM
- * Anti-stain, anti-fingerprint coating: This specialized coating helps keep colored stainless steel elevator materials looking as good as new by preventing staining and making fingerprints less visible.

Ceilings



CL70 Lighting: LED stripes Finishing: ST4



Lighting: LED stripes Finishing: ST4, ST43



CL80 Lighting: LED spot Finishing: ST4, ST43, PP10FT, MP1



CL82 Lighting: LED spot Finishing: ST4, ST43, PP10FT, MP1



CL91 Lighting: LED tubes Finishing: ST4, PP10FT, ST43



CL103 Lighting: LED tubes Finishing: ST4, ST43



Lighting: LED PCB Finishing: ST4, PP10FT 00



CL12 Lighting: LED Finishing: ST43, PP10FT



LF15 Lighting: LED PCB Finishing: MP1 00



LF18 lighting: LED Strip finishing: ST4, ST43, MP1, PP10FT



LF80S Lighting: LED spot Finishing: ST4, ST43, MP1, PP10FT



LF91S Lighting: LED strips Finishing: PP10FT ST4 ST43 MP1

Handrails



HR24R Silver brushed stainless steel AISI304



HR61 Brushed stainless steel, silver, gold, copper, bronze, carbon black, champagne gold, or P70 anti-bacteria finishing



Round aluminum with black plastic end

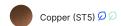


Brushed stainless steel, silver, gold, copper, bronze, carbon black, champagne gold, or P70 anti-bacteria finishing

Finishes

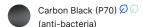




















Skirtings



Brushed stainless steel, silver, gold, copper, bronze, carbon black, champagne gold, or P70 anti-bacteria finishing

KDS 220 - Carefully crafted reliability

Car operating panel (COP)



Partial hieght COP

height COP

The KDS 220 signalization family provides excellent usability and reliability in a timeless design. Bright contrast LED or LCD displays and black and white operating buttons provide clear guidance for passengers inside the elevator car and on landings, while the sleek steel and tempered glass materials are stylish and durable.



(SEC keypad)

Horizontal COP Horizontal COP



(TTC keypad)

Faceplate finishes



Silver (ST4AFP) 💋 🕖 with anti-fingerprint coating

Mounting types

Surface mounted: landing, partial height & horizontal COP Flush mounted: full-height COP

Display

7-segment, dot-matrix. STN LCD Amber LED, White LED

Hall lanterns and indicators







Buttons

Round surface mounted, Braille as an option, Square surface mounted with braille for EN81-70-2018, Relief marking round surface button for EN81-70_2021_A1









Black glass



stainless steel

steel with Braille



Relief marking round surface

Landing

call station

Landing devices



Duplex LCI

ΗΙ









Simplex LCI



indicator

KSS 280 - Modern durability

Car operating panel (COP)





KSC 276

Full height,



KSC 286 Partial height, Surface mounted

0 0

The KSS 280 signalization family is designed to provide simple, reliable guidance in low and medium-rise residential buildings. Available with a partial or full-height COP, it features a sleek, hardwearing stainless steel faceplate and clear segmented LCD displays for the COP and landing devices.



reddot design award winner 2012

Faceplate finishes



Asturias Satin (F) 🔎

Displays

Segmented LCD LED display (KSH 280)

Landing devices







KSH 286 280







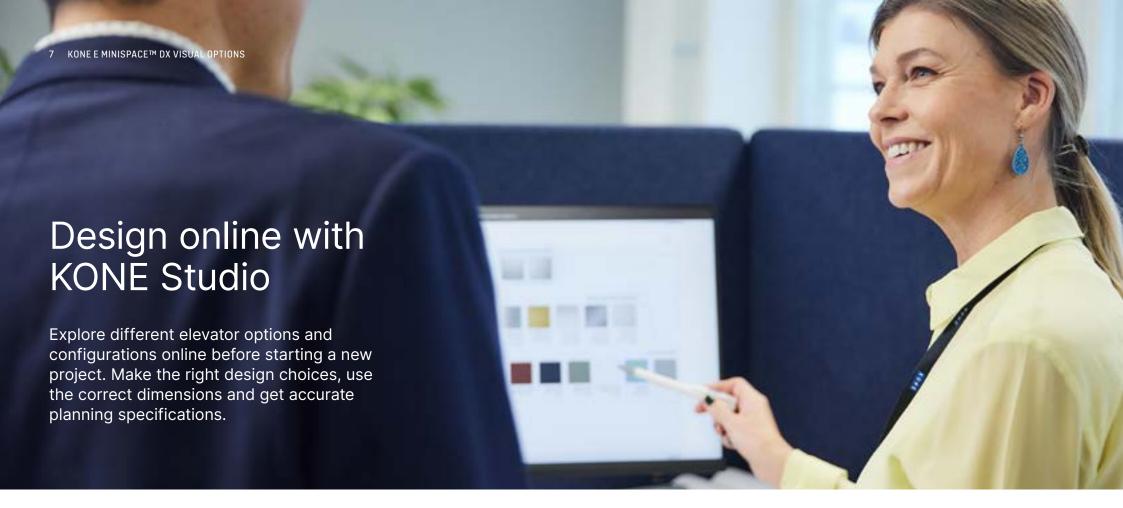


KSL 286

KSL Simplex Duplex

286

KSL 284





Design with 3D visuals

Find the look you love with a simple, easy-to-use and free online design tool.



Use exact building specifications

Optimize planning with accurate and always up-to-date product data.



Save project details

Test and finalize your custom designs, then make changes later if needed.



Export CAD and BIM drawings

Identify potential issues and plan ahead to avoid surprises during construction.





KONE provides innovative and eco-efficient solutions for elevators, escalators, automatic building doors and the systems that integrate them with today's intelligent buildings. We support our customers every step of the way: from design, manufacturing and installation to maintenance and modernization. KONE is a global leader in managing the smooth flow of people and goods throughout buildings. This makes us a reliable partner throughout the building life cycle. We are fast, flexible, and we have a well-deserved reputation as a technology leader, with such innovations as KONE 24/7 Connected Services and KONE UltraRope[®]. KONE employs over 60,000 dedicated experts to serve you globally and locally.

UAE

Dubai (regional Office)

KONE Middle East LLC U-Bora Tower, C/O Al Abraj Str & Al Khaleej Str, Business Bay. P.O. Box 21474 Tel: +971 4 279 4500

0man

www.kone.ae

KONE Assarain LLC Hatat House B, Office 103, 1st Floor, Wadi Adai, Ruwi 112, Muscat. P.O. Box 1475 Tel: +968 246 570 00 www.kone.om

South Africa

KONE Elevators South Africa (Pty) Ltd, 20 Friesland Drive, Longmeadow, Business Estate (South), Edenvale 1610, Johannesburg. Tel: +27 11 035 1800

www.kone.co.za

Kingdom of Saudi Arabia

Riyadh (Head Office)

KONE Areeco Ltd King Fahad Road, Olaya District, Al Hamad Tower, Floor 8. Tel: +966 9200 17055

www.kone.sa

Bahrain

KONE Bahrain SPC Building 767, Office number 61, Road number: 3629, Block number: 336, Adliya, Kingdom of Bahrain. P.O. Box 21303 Tel: +973 1774 9271

Türkiye

İçerenköy Mah. Değirmenyolu Cad. No:28 Asiaofispark B Blok D:3 Kat:2 34752 Ataşehir/İstanbul. Tel: 444 56 63 www.kone.com.tr

Egypt

KONE LLC Plot no.10 B, Mohamed Naguib Axis, Fifth Settlement, O1 Mall, KONE 2nd Floor, New Cairo. Tel: +20 232 44 300 www.kone.eg

Kuwait

Laila Tower, 14th floor, office 3, Salmiya, Kuwait. P.O. Box 21119 - Safat 13072 www.kone.com.kw

Kazakhstan

KONE Kazakhstan LLP D.Konayev Street 12/1, floor 9, 010017, Astana, Kazakhstan.

Morocco

KONE Elevators and Escalators SARLAU Lot Marjana N6, Sidi Maarouf, Casablanca. P.O Box 20280 Tel: 0522 58 02 11 www.kone.ma

Tunisia

Ensemble Mobilier Miniar, Rue du Lac d'Ourmia, 1053 Les Berges du Lac, Tunis, Tunisie. www.kone.tn

Qatar

KONE Elevators LLC Ghanem Office Tower, Building No. 54, Street No. 640, Zone 23, Salwa Road, Bin Mahmoud Area, Doha. P.O. Box 37143 Tel: +974 4488 8835 www.kone.qa

East Africa (Kenya and Uganda)

KONE NAIROBI (Head Office) Crowne Plaza Annexe, 13th Floor, Along Kenya Road, Nairobi, Kenya. P.O. Box 35174-00100 www.kone.co.ke www.kone.ug

This publication is for general informational purposes only and we reserve the right at any time to alter the product design and specifications. No statement this publication contains shall be construed as a warranty or condition, express or implied, as to any product, its fitness for any particular purpose, merchantability, quality or representation of the terms of any purchase agreement. Minor differences between printed and actual colors may exist. KONE MonoSpace® DX, KONE EcoDisc®, KONE Care® and People Flow® are registered trademarks of KONE Corporation.